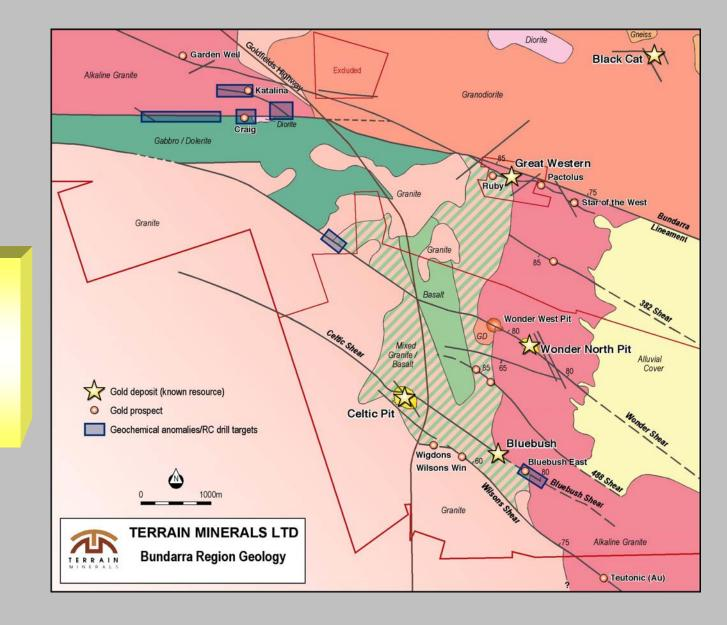


TERRAIN MINERALS LTD

July 2009



Bundarra Project





Bundarra Project: Resources (1g/t gold cut-off)

Resource	Measured		Indicated		Inferred		TOTALS		
Deposit	Tonnes ('000)	Grade (g/t)	Tonnes ('000)	Grade (g/t)	Tonnes ('000)	Grade (g/t)	Tonnes ('000)	Grade (g/t)	Ounces ('000)
Wonder North	354	2.3	872	2.4	1314	1.9	2540	2.1	172.6
Celtic	684	1.8	199	1.5	204	1.5	1088	1.7	58.1
Great West.	58	3.0	284	2.8	131	2.3	473	2.7	40.9
Black Cat					134	2.5	134	2.5	10.6
Blue- bush					726	1.7	726	1.7	38.9
Total	1096	2.0	1355	2.4	2509	1.9	4961	2.0	321.2

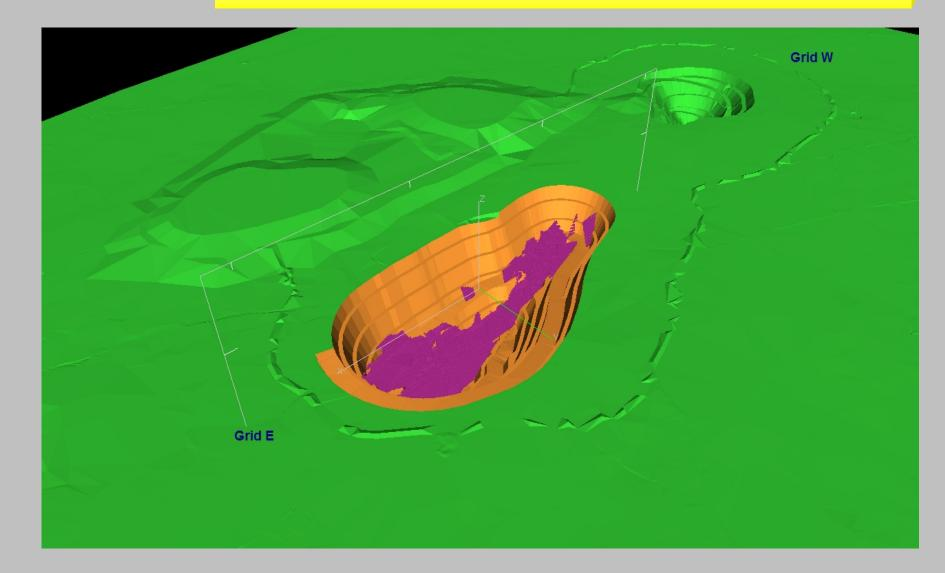


Wonder North Open Pit



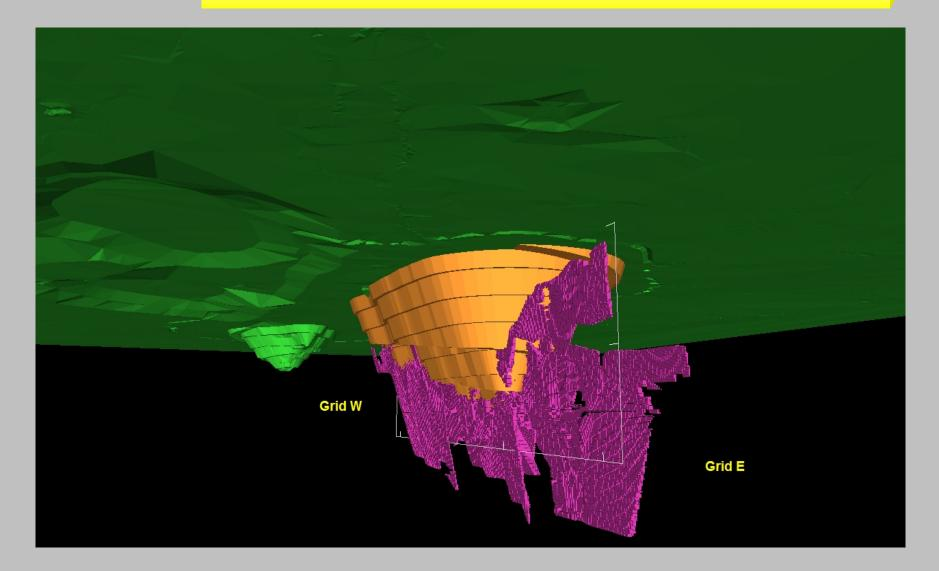


Wonder North Open Pit 697,200t @ 2.45g/t gold (55,326 oz)





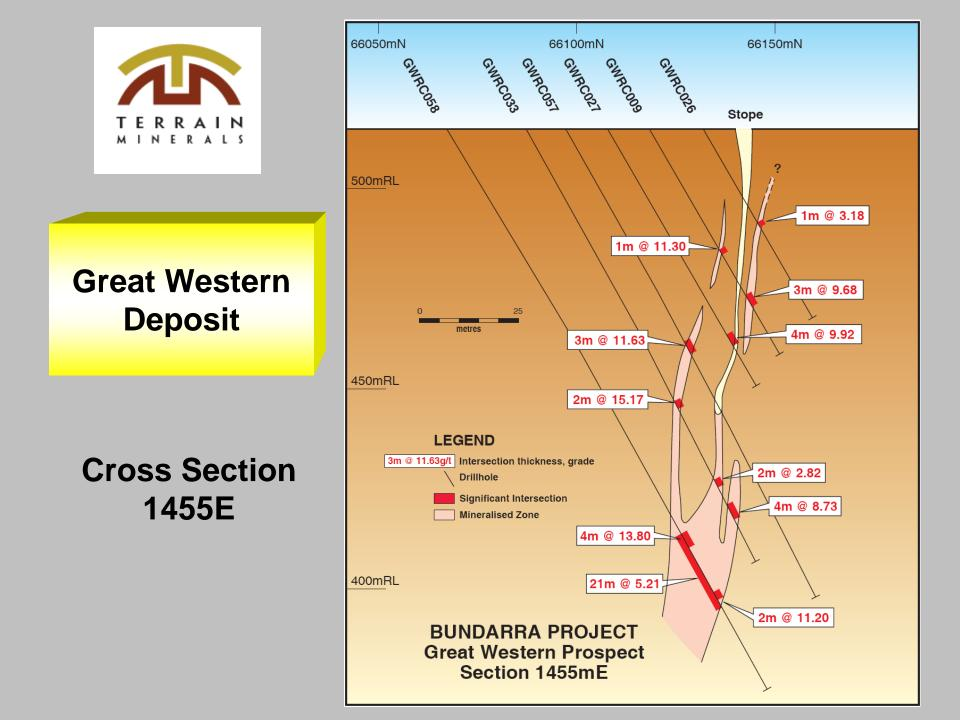
Wonder North Open Pit Deposit Extensions Beneath Open Pit



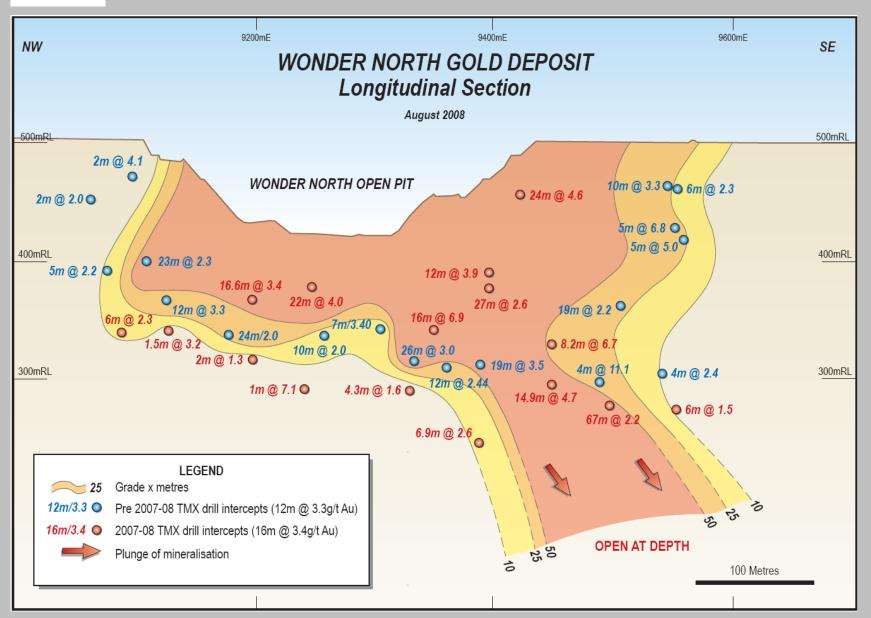


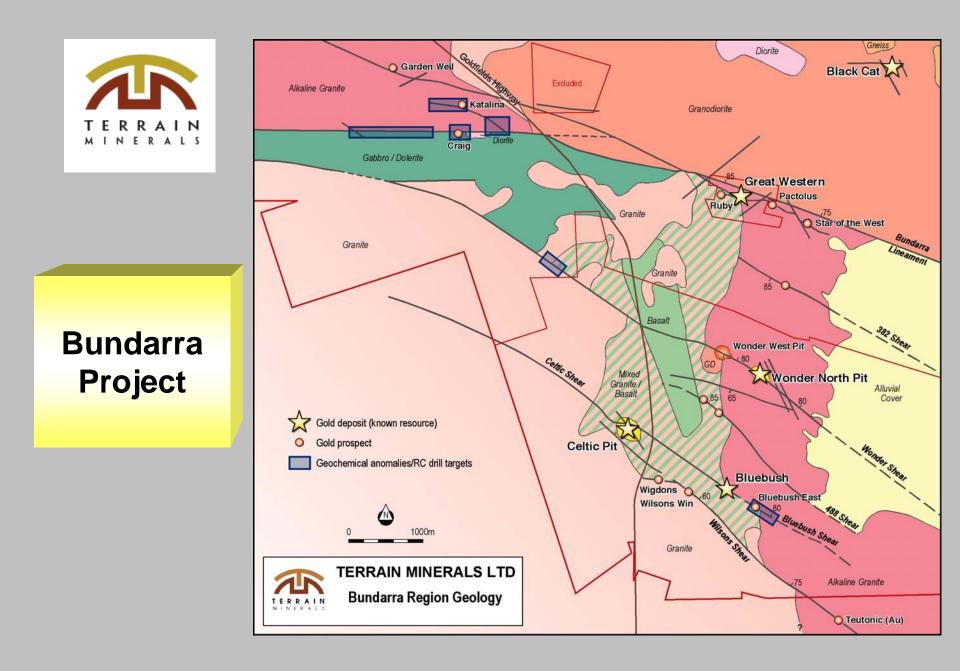
Celtic Open Pit 240,000t @ 2.12g/t gold











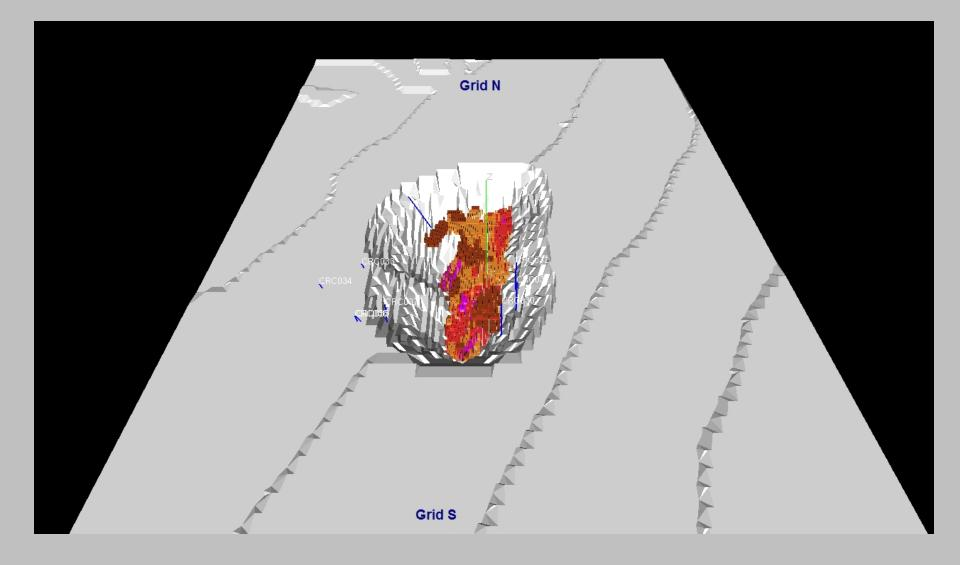


Coogee Gold Deposit

RESOURCES (1g/t gold cut off)					
	Tonnes	Grade (g/t)	Ounces		
Indicated	137,800	4.1	18,250		
Inferred	139,700	3.9	16,620		
Total Resources	277,500	3.9	34,870		

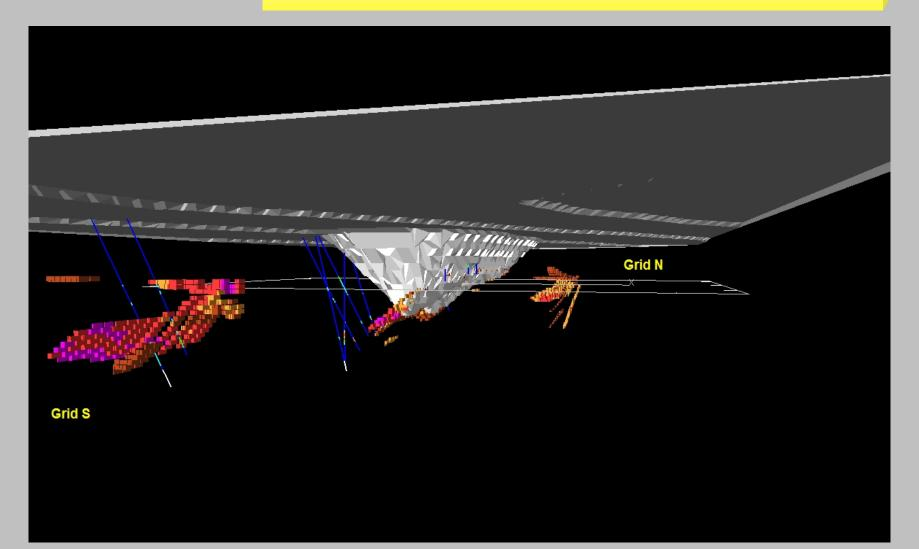


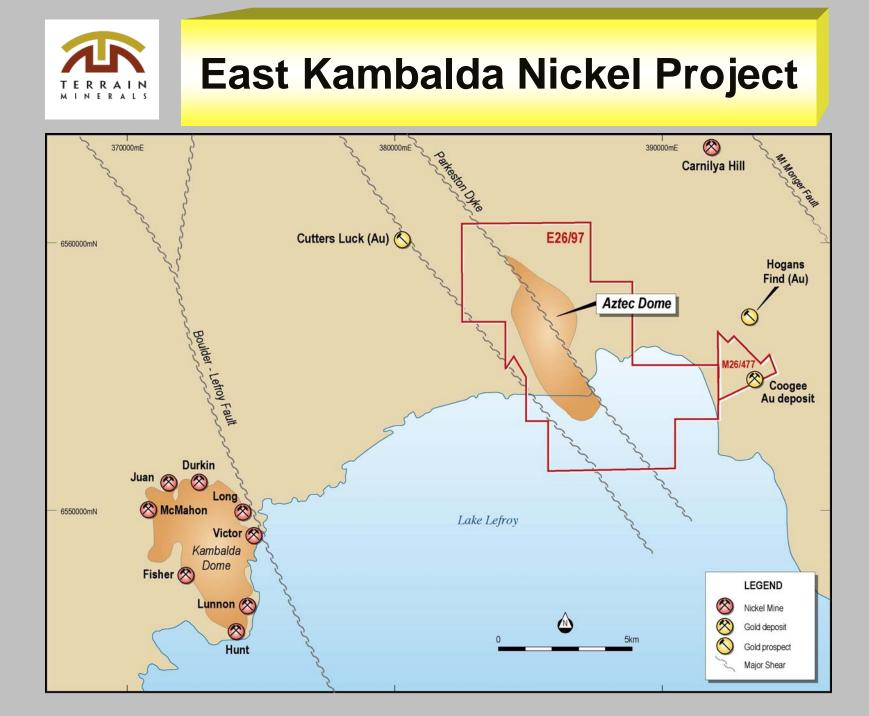
Coogee Gold Deposit Potential Open Pit 102,000t @ 3.82g/t gold (1g/t gold cut-off)



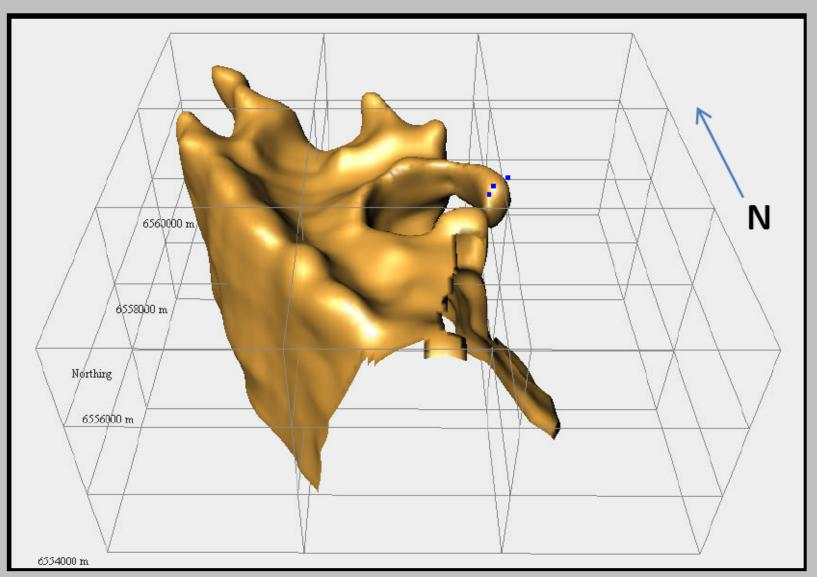


Coogee Gold Deposit Extensions Below Potential Open Pit



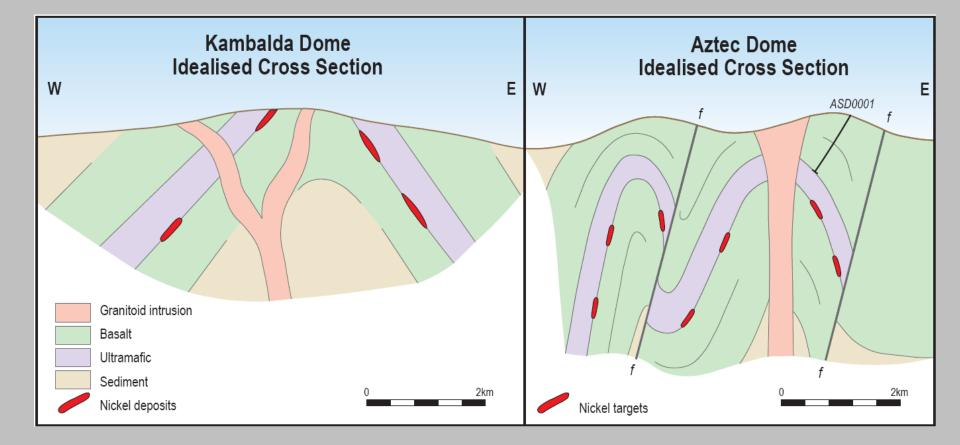






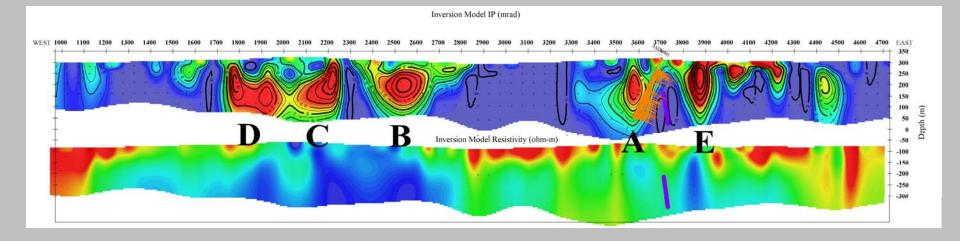


Kambalda Dome Versus Aztec Dome





Aztec Dome Prospect IP Survey: Traverse 13000N





Corporate Structure

BOARD OF DIRECTORS

Dick Sandner Keith Wells Paul Dickson Bill Bannister Chairman Managing Director Non Executive Director Non Executive Director

MAJOR SHAREHOLDERS

Grande Pacific Ltd	15.09%
Iron Mountain Ltd	14.96%
St Barbara Ltd	7.67%
Manna Resources P/L	6.88%

Top 20 Shareholders 70

70.89%

CAPITAL STRUCTURE

Issued Shares (TMX): 117.3 million

Issued Options Listed (TMXO): Unlisted:

51.6 million 3.5 million

Share Price (06/07/09): 5.5c

Market Cap: \$6.5 million

Cash at 06/07/09: \$1.5 million

EV per oz of gold: \$14.00



Synopsis

- Raised Significant Capital in a difficult market
- In transition from an explorer to a producer
- Cash flow will enable TMX to effectively test other targets

Bundarra:

- Potential for underground mining and depth extensions
- Potential for repeats of Wonder North deposit

East Kambalda:

- Mining or sale of Coogee deposit
- > Aztec Dome one of best nickel prospects in Australia



Competent Persons Statement

Bundarra Resources (at 1 g/t gold cut off)

Deposit	Resources	Measured	Indicated	Inferred	Totals
Wonder	Tonnes	354,000	872,000	1,314,000	2,540,000
North	Grade g/t	2.3	2.4	1.9	2.1
	Ounces	26,000	66,500	80,200	172,600
	Tonnes			726,000	726,000
Bluebush	Grade			1.7	1.7
	Ounces			38,900	38,900
Black	Tonnes			134,000	134,000
Cat	Grade			2.5	2.5
	Ounces			10,600	10,600
Great	Tonnes	58,000	284,000	131,000	473,000
Western	Grade	3.0	2.8	2.3	2.7
	Ounces	5,600	25,800	9,500	40,900
	Tonnes	412,000	1,156,000	2,305,000	3,873,00
Totals	Grade	2.4	2.5	1.9	2.1
	Ounces	31,600	92,300	139,200	263,100
	Tonnes	683,900	199,400	204,400	1,087,700
Celtic*	Grade	1.8	1.5	1.5	1.7
	Ounces	39,300	9,300	9,500	58,100
	Tonnes	1,095,900	1,355,400	2,509,400	4,960,700
TOTALS	Grade	2.0	2.4	1.9	2.0
	Ounces	70,900	101,600	148,700	321,200

* - Celtic Resource previously published in Terrain Prospectus dated March 2006

Coogee Resource (at 1g/t gold cut-off)

	Tonnes	Grade g/t gold	Ounces Gold
Indicated Resource	137,800	4.12	18,250
Inferred Resource	139,700	3.70	16,620
Total Resources	277,500	3.91	34,870

* - Coogee Resource previously published in Terrain Prospectus dated March 2006

The information in this report that relates to Exploration Results is based on information compiled by Mr. Keith Wells, who is a fulltime employee of Terrain Minerals Ltd. Mr. Wells is a member of The Australian Institute of Geoscientists and has sufficient experience which is relevant to the style of mineralisation and type of deposit under consideration and to the activity which he is undertaking to qualify as a Competent Person as defined in the 2004 Edition of the 'Australasian Code for Reporting of Exploration Results, Mineral Resources and Ore Reserves'. Mr. Wells consents to the inclusion in the report of the matters based on information in the form and context in which it appears

The Mineral Resource estimate for the Coogee deposit was reviewed by Mr. Malcolm Castle, who is a Member of the Australian Institute of Mining & Metallurgy (AUSIMM)) and is a Competent Person as defined by the Australasian Code for the Reporting of Exploration Results Mineral Resources and Ore Reserves (JORC Code) 2004 Edition and who consents to the inclusion in this report of the matters based on his information in the form and context in which it appears.

The Mineral Resource estimates for the Wonder North, Bluebush, Great Western and Black Cat deposits at Bundarra were completed by Mr. Shane Fieldgate of CSA Global Pty Ltd, who is a Member of the Australian Institute of Geoscientists (MAIG) and is a Competent Person as defined by the Australasian Code for the Reporting of Exploration Results Mineral Resources and Ore Reserves (JORC Code) 2004 Edition and who consents to the inclusion in this report of the matters based on his information in the form and context in which it appears.